



Unidentified Person File

Data Collection Entry Guide

Agency Case Number

Table of Contents

PAGE

INTRODUCTION Categories for Entry into the Unidentified Person File	
INSTRUCTIONS	3
NCIC INITIAL ENTRY REPORT	4
MEDICAL INFORMATION	6
BODY PARTS STATUS CHART	7
ANTEMORTEM PERSONAL DESCRIPTORS	8
Scars, Marks, Tattoos, and Other Characteristics	
Jewelry Type (JWT)	
Male External Characteristics Body Diagram (Front/Left Side)	
Male External Characteristics Body Diagram (Back/Right Side)	
Female External Characteristics Body Diagram (Front/Left Side)	
Female External Characteristics Body Diagram (Back/Right Side)	
Internal Characteristics Coding Sheet	
lmages	26
CODING DENTAL CHARACTERISTICS	27
Letter to Dentist	
Dental Data Checklist	27
Dental Radiograph Guidelines for Unidentified Remains	28
Guide to Full Mouth Radiographic Series	28
Recommended Dental Photographs	28
Dental Condition Worksheet	29
NCIC Unidentified Person Dental Report	
General Procedures for Coding the Report	
Dental Codes and Descriptions	.32
Entry Rules for NCIC Dental Characteristics	33

INTRODUCTION

This guide is designed to assist law enforcement with the entry of unidentified person records into the National Crime Information Center (NCIC) Unidentified Person File. The instructions and reports provided in the guide are intended to assist law enforcement with the collection of information to create an accurate profile of the unidentified person or human remains.

The Coding Dental Characteristics section of this guide should be used by dentists when coding dental characteristics for unidentified person records.

If you have questions regarding any information contained in this guide, contact the FBI's Criminal Justice Information Services (CJIS) Division at (304) 625-3000.

CATEGORIES FOR ENTRY INTO THE UNIDENTIFIED PERSON FILE

Deceased (EUD): A person no longer living whose identity cannot be ascertained. This category also

includes recovered body parts when a body has been dismembered.

Living (EUL): A person who is living and unable to ascertain his or her identity, e.g., amnesia

victim or infant. The information on unidentified living persons should be included only if the person gives his or her consent or if they are physically or mentally unable

to give consent.

Catastrophe A person who was a victim of a catastrophe whose identity cannot be ascertained, or

Victim (EUV): body parts when a body has been dismembered as the result of a catastrophe.

Rev 4/13

INSTRUCTIONS

NCIC Initial Entry Report: The initial entry report contains all information required for the NCIC Unidentified Person File entry. This report is completed by the investigating officer, or medical examiner/coroner, and the investigating officer ensures that a record is entered into

NCIC immediately.

Medical Information: The

The medical information should be completed by the medical examiner/coroner or the investigating officer. The investigating agency should ensure this information is promptly added to the NCIC record.

Personal Descriptors:

The personal descriptors should be completed by the medical examiner/coroner and returned to the agency that completed the initial report. The investigating agency should ensure the information is promptly added to the NCIC record.

Jewelry Description:

The jewelry description should be completed by the medical examiner/coroner or the investigating officer and returned to the agency that completed the initial report. The investigating agency should ensure the information is promptly added to the NCIC record.

External

Characteristics Body Diagrams:

The medical examiner/coroner or investigating officer should use these sheets to indicate the precise location of scars, marks, tattoos, and other characteristics. The investigating agency should ensure the information is promptly added to the NCIC record.

Internal Characteristics Coding Sheet: The medical examiner/coroner or investigating officer should use this sheet to describe additional physical characteristics that may not be readily visible, including surgeries and missing organs. The investigating agency should ensure the information is promptly added to the NCIC record.

Coding Dental Characteristics:

Dentists should use this section to code dental characteristics for unidentified individuals. Coding worksheets, reports, and information are included in this section. The investigating agency should ensure the information is promptly added to the NCIC record.

Rev 4/13

NCIC Initial Entry Report				
Message Key (MKE) (See Categories, page 2)		Date		
☐ Unidentified Deceased (EUD) ☐ Unidentified Living (EUL) ☐ Unidentified Catastrophe Victim (EUV)		Reporting Agency (ORI)		
Body Parts Status (BPS) All 15 parts recovered - fresh (ALF) All 15 parts recovered - decomposed (ALD) All 15 parts recovered - skeletal (SKL)		omplete body or skeleton, see body diagram page 7 for coding corresponding parts overed Decomposed F - Recovered Fresh S - Skeletal 4 5 6 7 8 9 10 11 12 13 14 15		
Sex (SEX) Male (M) Female (F) Unknown (U)	Race (RAC) Asian or Pacific Islander (A) Black (B)	Ethnicity (ETN) American Indian/Alaskan Native (I) White (W) Unknown (U) Ethnicity (ETN) Not Hispanic or Latino (H) Not Hispanic or Not Latino (N)		
Estimated Year of Birth Range (EYB)	Estimated Date of	Death (EDD) Date Body Found (DBF) Date Body Found (DBF)		
Approximate Height Range	(HGT)	Approximate Weight Range (WGT)		
	Hair Colc known (XXX) Brown Ilticolored (MUL) Black (White SMT) (See Checklist, page 8)	(BRO) ☐ Sandy (SDY) ☐ Blue (BLU) ☐ Purple (PLE) BLK) ☐ Gray or Partially Gray (GRY) ☐ Green (GRE) ☐ Unknown or		
Fingerprint Classification (FPC)*	Origi	nating Agency Case Number (OCA)		
Miscellaneous (MIS) Information such as build, I individual was found, should be included. If mo		ion, hair description, weather conditions at the time of death, place where the itional sheet.**		

^{*} Fingerprints, if available, may be submitted electronically via the CJIS Wide Area Network or in hard copy to the FBI, CJIS Division, Post Office Box 4142, Clarksburg, West Virginia 26302-9929.

^{**} All dental information should be recorded on the NCIC Unidentified Person Dental Report and entered into NCIC as supplemental information.

NCIC Unidentified Person File Data Collection Entry Guide

Blood Type (BLT)							
A Positive (APOS)	☐ B Positive (I		AB Positive (ABPOS)				□ Unknown (UNKWN)
☐ A Negative (ANEG) ☐ A Unknown (AUNK)	☐ B Negative ☐ B Unknowr		☐ AB Negative (ABNEG) ☐ AB Unknown (ABUNK)			gative (ONEG) known (OUNK)	
Circumcision?	Footprints av	railabla?	Body X-Rays available?) - 	Lluidoutifod Doucou	Corrective Vision Prescription
(CRC)	(FPA)	allables	(BXR)		Does the Unidentified P have corrected vision?		(VRX)
□Was	□Yes		☐ Full (F)		(SMT)		
☐ Was Not	□No	☐ Partial (P)			□Yes	□Glasses	
□Unknown			□ None (N)		□No	☐ Con Lenses	
Manner and cause of Deatl	h (CDA)	Describe					
		l I					
	Suicide (S)						
Homicide (H)	Unknown (U)						
		· 					
Jewelry Type (JWT) (See Checklist, page 20)		Jewelry De	Jewelry Description (JWL) (See Checklist, page 20)				
page 20)							
DNA Profile Indicator (DNA)		DNA Locat	DNA Location (DLO)				
□Yes							
□No							
Medical Examiner/Coroner Agency Name		and Case Nu	mber (MAN)	Medio	cal Exan	miner/Coroner Localit	ty (MAL)
,							
Medical Examiner/Coroner Telephone Number (MAT)			Invest	tigating	Officer and Telephor	ne Number (MIS)	
						, cee. and releption	,
NCIC Number (NIC)							
NCIC NUMBER (NIC)							

Agency Case	± #

MEDICAL INFORMATION

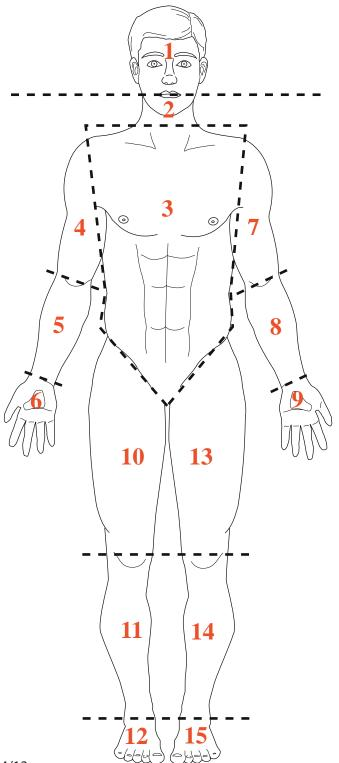
Name of Investigating Agency	Medical Examiner/Coroner's Name	ME/C Case Number	
Street Address	City, State, Zip	Investigating Officer	
in the identification of the unide or complete the External Chara	the Antemortem Personal Descriptors and checentified person, for example, broken bones, scacteristics Body Diagrams and the Internal Chard using the NCIC Unidentified Person Dental F	ars, deformities, and tattoos, and/ racteristics Coding Sheet. Dental	
To aid in the identification, please obtain full body and dental X-rays before the body is buried/crem will eliminate the need for a buried body to be exhumed.		e body is buried/cremated. This	
Review the initial Unidentified Person Report to ensure that all available data has been recorded whe examination is complete.		a has been recorded when your	

Optical			
Glasses or Contact Lenses? □ Yes □ No If contact le	enses, what kind?		
If glasses, what type of frames?			
Prescription: Right Eye			
Left Eye			
Name of Optician, Optometrist, or Opthal mologist	Street Address		
 City, State, Zip			

Body Parts Status Chart

The purpose of the body parts status chart is to link information from two or more agencies that recover parts of one body. Review the following diagram and mark the appropriate code on each line.

Body parts that were amputated prior to death for which the remaining tissue has healed should be coded as recovered in the Body Parts Status Field and should be coded in the Scars, Marks, Tattoos, and Other Physical Characteristics Field using the missing body parts codes.



- N Not Recovered
- D Recovered-Decomposed
- F Recovered-Fresh
- S Skeletal
- ____ 1. Cranium
- 2. Mandible
- ____ 3. Torso
- ____ 4. Right Upper Arm
- _____ 5. Right Forearm
- ____ 6. Right Hand
- ____ 7. Left Upper Arm
- 8. Left Forearm
- 9. Left Hand
- ____ 10. Right Upper Leg
- ____ 11. Right Lower Leg
- _____ 12. Right Foot
- ____ 13. Left Upper Leg
- ____ 14. Left Lower Leg
- 15. Left Foot

ANTEMORTEM PERSONAL DESCRIPTORS SCARS, MARKS, TATTOOS, AND OTHER CHARACTERISTICS

The following is a list of personal descriptors in order, from the head down to the foot area. Please read them carefully and place a check mark (🖾) in the corresponding boxes for the descriptors that most closely describes the physical characteristics of the subject prior to death.

Artificial (ART) Body Parts and Aids

EYES	ARMS - CONTINUED
Artificial eye, nonspecific (ART EYE)	Artificial elbow joint (ART ELBOW)
Artificial left eye (ART L EYE)	Artificial left elbow (ART L ELB)
Artificial right eye (ART R EYE)	Artificial right elbow (ART R ELB)
Contact lenses (CON LENSES)	Artificial hand, nonspecific (ART HAND)
Glasses (prescription) (GLASSES)	Artificial left hand (ART L HND)
	Artificial right hand (ART R HND)
EARS	
Artificial ear, nonspecific (ART EAR)	LEGS
Artificial left ear (ART L EAR)	Artificial leg, nonspecific (ART LEG)
Artificial right ear (ART R EAR)	Artificial left leg (ART L LEG)
Hearing aid (HEAR AID)	Artificial right leg (ART R LEG)
	Artificial hip joint, nonspecific (ART HIP)
TEETH	Artificial hip joint, left (ART L HIP)
Braces on teeth (BRAC TEETH)	Artificial hip joint, right (ART R HIP)
Gold tooth (GOLD TOOTH)	Artificial knee joint, nonspecific (ART KNEE)
Silver tooth (SLVR TOOTH)	Artificial knee joint, left (ART L KNE)
Upper denture only (DENT UP)	Artificial knee joint, right (ART R KNE)
Lower denture only (DENT LOW)	Artificial foot, nonspecific (ART FOOT)
Upper and lower denture (DENT UP LO)	Artificial left foot (ART L FT)
	Artificial right foot (ART R FT)
LARYNX	
Artificial Larynx (ART LARYNX)	WALKING AIDS
	Cane (CANE)
SHOULDERS	Crutches (CRUTCHES)
Artificial shoulder joint (ART SHLD)	Wheelchair (WHEELCHAIR)
Artificial left shoulder (ART L SHLD)	
Artificial right shoulder (ART R SHLD)	BRACES
	Back brace (BRACE BACK)
TORSO	Neck brace (BRACE NECK)
Artificial breast, nonspecific (ART BRST)	Brace, one arm, nonspecific (BRAC ARM)
Breast implant, left and right (ART BRSTS)	Brace, left arm (BRAC L ARM)
Breast implant, left (ART L BRST)	Brace, right arm (BRAC R ARM)
Breast implant, right (ART R BRST)	Brace, left and right arms (BRA LR ARM)
	Brace, one leg, nonspecific (BRAC LEG)
ARMS	Brace, left leg (BRAC L LEG)
Artificial arm, nonspecific (ART ARM)	Brace, right leg (BRAC R LEG)
Artificial left arm (ART L ARM)	Brace, left and right legs (BRA LR LEG)
Artificial right arm (ART R ARM)	

	Deafness
Deaf, one ear, nonspecific (DEAF EAR) Deaf, left ear (DEAF L EAR) Deaf, right ear (DEAF R EAR)	□ Deaf, left and right ears (DEAF)□ Deaf-mute (DEAF MUTE)
	Deformities
EARS	ARMS
Cauliflower ear, nonspecific (CAUL EAR)	☐ Crippled arm, nonspecific (CRIP ARM)
Left cauliflower ear (CAUL L EAR)	☐ Crippled left arm (CRIP L ARM)
Right cauliflower ear (CAUL R EAR)	☐ Crippled right arm (CRIP R ARM)
	☐ Crippled hand, nonspecific (CRIP HAND)
FACE	☐ Crippled left hand (CRIP L HND)
Deviated septum (DEV SEPTUM)	☐ Crippled right hand (CRIP R HND)
Cleft lip (CL LIP)	☐ Crippled finger, nonspecific (CRIP FGR)
Cleft palate (CLEFT PAL)	☐ Crippled left finger (CRIP L FGR)
Mute, person is mute not deaf (MUTE)	☐ Crippled right finger (CRIP R FGR)
Protruding jaw, nonspecific (PROT JAW)	☐ Extra finger(s), nonspecific (EXTR FGR)
Protruding upper jaw (PROT U JAW)	☐ Extra finger(s), left hand (EXTR L FGR)
Protruding lower jaw (PROT L JAW)	☐ Extra finger(s), right hand (EXTR R FGR)
Extra tooth/teeth, nonspecific (EXTRTTH)	1500
Extra tooth/teeth, upper jaw (EXTR U TTH)	LEGS
Extra tooth/teeth, lower jaw (EXTR L TTH)	☐ Short leg, nonspecific (SHRT LEG)
	☐ Shorter left leg (SHRT L LEG)
TORSO	☐ Shorter right leg (SHRT R LEG)
Extra breast, nonspecific (EXTR BRST)	☐ Crippled leg, nonspecific (CRIP LEG)
Extra left breast (EXTR LBRST)	☐ Crippled left leg (CRIP L LEG)
Extra right breast (EXTR RBRST)	☐ Crippled right leg (CRIP R LEG)
Extra center breast (EXTR CBRST)	☐ Crippled foot, nonspecific (CRIP FOOT)
Extra nipple, nonspecific (EXTR NIP)	☐ Crippled left foot, includes clubfoot (CRIP L FT)
Extra nipple, left (EXTR L NIP)	☐ Crippled right foot, includes clubfoot (CRIP R FT)
Extra nipple, right (EXTR R NIP)	☐ Crippled toe, nonspecific (CRIP TOE)
Extra nipple, center (EXTR C NIP)	☐ Crippled left toe(s), includes webbed toes (CRIP L TOE)
Humpbacked (HUMPBACKED)	☐ Crippled right toe(s), includes webbed toes (CRIP R TOE)
Extra vertebra(e), nonspecific (EXTR VRT)	☐ Extra toe(s), nonspecific (EXTR TOE)
Extra cervical vertebra(e) (EXTR C VRT)	☐ Extra toe(s), left foot (EXTR L TOE)
Extra lumbar vertebra(e) (EXTR L VRT)	☐ Extra toe(s) right foot (EXTR R TOE)

Agency Case #	
---------------	--

Eye Disorders

	Blind, one eye, nonspecific (BLND EYE)	☐ Cataract, nonspecific (CATARACT)
	Blind, left eye (BLND L EYE)	☐ Cataract, left eye (CATA L EYE)
	Blind, right eye (BLND R EYE)	☐ Cataract, right eye (CATA R EYE)
	Blind, both eyes (BLIND)	☐ Glaucoma (GLAUCOMA)
	Cross-eyed (CROSSEYED)	
		Fractured Bones - FRESH (FRC)
_	HEAD	ARMS - CONTINUED
	· · ·	☐ Wrist, left (FRC L WRST)
	Nose (FRC NOSE)	☐ Wrist, right (FRC R WRST)
	Jaw, nonspecific (FRC JAW)	☐ Hand, nonspecific (FRC HAND)
Ц	Jaw, upper left (FRC UL JAW)	☐ Hand, left (FRC L HAND)
	Jaw, lower left (FRC LL JAW)	☐ Hand, right (FRC R HAND)
	Jaw, upper right (FRC UR JAW)	☐ Finger(s), nonspecific (FRC FGR)
	Jaw, lower right (FRC LR JAW)	☐ Finger(s), left (FRC L FGR)
		☐ Finger(s), right (FRC R FGR)
	NECK	
	Neck (FRC NECK)	PELVIS
		☐ Pelvis, nonspecific (FRC PELVIS)
	SHOULDERS	☐ Pelvis bone, left (FRC LPELVI)
	, , , , , , , , , , , , , , , , , , , ,	☐ Pelvis bone, right (FRC RPELVI)
	Clavicle, left (FRC LCLAVI)	
	, 3 ,	HIPS
	Shoulder, nonspecific (FRC SHLD)	\square Hip, nonspecific fractured (FRC HIP
		☐ Hip, left fractured (FRC L HIP)
	Shoulder, right (FRC R SHLD)	☐ Hip, right fractured (FRC R HIP)
	TORSO	LEGS
	Sternum (FRC STERN)	☐ Leg, nonspecific (FRC LEG)
	Rib(s), nonspecific (FRC RIBS)	☐ Leg, left (FRC L LEG)
	Rib(s), left (FRC L RIB)	☐ Leg, upper left (FRC UL LEG)
	Rib(s), right (FRC R RIB)	☐ Leg, lower left (FRC LL LEG)
	Back (FRC BACK)	☐ Leg, right (FRC R LEG)
	Spine (FRC SPINE)	☐ Leg, upper right (FRC UR LEG)
		☐ Leg, lower right (FRC LR LEG)
	ARMS	☐ Knee, nonspecific (FRC KNEE)
	Arm, nonspecific (FRC ARM)	☐ Knee, left (FRC L KNE)
	Arm, left (FRC L ARM)	☐ Knee, right (FRC R KNE)
	Arm, upper left (FRC UL ARM)	☐ Ankle, nonspecific (FRC ANKL)
	Arm, lower left (FRC LL ARM)	☐ Ankle, left (FRC L ANKL)
	Arm, right (FRC R ARM)	☐ Ankle, right (FRC R ANKL)
	Arm, upper right (FRC UR ARM)	☐ Foot, nonspecific (FRC FOOT)
	Arm, lower right (FRC LR ARM)	☐ Foot, left (FRC L FOOT)
	Elbow, nonspecific (FRC ELBOW)	☐ Foot, right (FRC R FOOT)
	Elbow, left (FRC L ELB)	☐ Toe(s), nonspecific (FRC TOE)
	Elbow, right (FRC R ELB)	☐ Toe(s), left foot (FRC L TOE)
	Wrist, nonspecific (FRC WRIST)	☐ Toe(s), right foot (FRC R TOE)

11

Fractured Bones - HEALED (HFR)

HEAD	ARMS - CONTINUED
Skull (HFR SKULL)	☐ Wrist, nonspecific ((HFR WRIST)
Nose (HFR NOSE)	☐ Wrist, left (HFR L WRST)
Jaw, nonspecific (HFR JAW)	☐ Wrist, right (HFR R WRST)
Jaw, upper left (HFR UL JAW)	☐ Hand, nonspecific (HFR HAND)
Jaw, lower left (HFR LL JAW)	☐ Hand, left (HFR L HAND)
Jaw, upper right (HFR UR JAW)	☐ Hand, right (HFR R HAND)
Jaw, lower right (HFR LR JAW)	☐ Finger(s), nonspecific (HFR FGR)
	☐ Finger(s), left (HFR L FGR)
	☐ Finger(s), right (HFR R FGR)
NECK	
Neck (HFR NECK)	PELVIS
	☐ Pelvis (HFR PELVIS)
SHOULDERS	☐ Pelvis bone, left (HFR LPELVI)
Clavicle, nonspecific (HFR CLAVIC)	☐ Pelvis bone, right (HFR RPELVI)
Clavicle, left (HFR LCLAVI)	
Clavicle, right (HFR RCLAVI)	HIPS
Shoulder, nonspecific (HFR SHLD)	☐ Hip, nonspecific (HFR HIP)
Shoulder, left (HFR L SHLD)	☐ Hip, left (HFR L HIP)
Shoulder, right (HFR R SHLD)	☐ Hip, right (HFR R HIP)
TORSO	LEGS
Sternum (HFR STERN)	\Box Leg, nonspecific (HFR LEG)
Rib(s), nonspecific (HFR RIBS)	☐ Leg, left (HFR L LEG)
Rib(s), left (HFR L RIB)	☐ Leg, upper left (HFR UL LEG)
Rib(s), right (HFR R RIB)	☐ Leg, lower left (HFR LL LEG)
Back (HFR BACK)	☐ Leg, right (HFR R LEG)
Spine (HFR SPINE)	☐ Leg, upper right (HFR UR LEG)
	☐ Leg, lower right (HFR LR LEG)
ARMS	☐ Knee, nonspecific (HFR KNEE)
Arm, nonspecific (HFR ARM)	☐ Knee, left (HFR L KNE)
Arm, left (HFR L ARM)	☐ Knee, right (HFR R KNE)
Arm, upper left (HFR UL ARM)	☐ Ankle, nonspecific (HFR ANKL)
Arm, lower left (HFR LL ARM)	☐ Ankle, left (HFR L ANKL)
Arm, right (HFR R ARM)	☐ Ankle, right (HFR R ANKL)
Arm, upper right (HFR UR ARM)	☐ Foot, nonspecific (HFR FOOT)
Arm, lower right (HFR LR ARM)	☐ Foot, left (HFR L FOOT)
Elbow, nonspecific (HFR ELBOW)	☐ Foot, right (HFR R FOOT)
Elbow, left (HFR L ELB)	☐ Toe(s), nonspecific (HFRTOE)
Elbow, right (HFR R ELB)	☐ Toe(s), left foot (HFR L TOE)
	☐ Toe(s), right foot (HFR R TOE)
	Medical Devices
Skull plate (SKL PLATE)	\Box Tubes in ears, left and right (EAR TUBES
Shunt, cerebral ventricle (SHUNT CERB)	☐ Tube in left ear (TUBE L EAR)
Intramedullary rod (INTRA ROD)	☐ Tube in right ear (TUBE R EAR)

Rev 4/13

Agency Case #	
---------------	--

Medical Devices - Continued

Vascular prosthesis (VASC PROTH)	☐ Colostomy appliances (COLOST APP)
Shunt, arterial vascular (SHUNT ART)	☐ Orthopedic nail or pin (ORTH NAIL)
Cardiac pacemaker (CARD PACEM)	☐ Orthopedic plate (ORTH PLATE)
Intrauterine device (IUD)	☐ Orthopedic screw (ORTH SCREW)
Penile implant (IMPL PENIS)	☐ Staples (STAPLES)
	☐ Wire sutures (WIRE SUTUR)
٨	lissing Body Parts/Organs (MISS)
HEAD	TORSO - CONTINUED
Eye, nonspecific (MISS EYE)	☐ Lung, nonspecific (MISS LUNG)
Left eye (MISS L EYE)	☐ Left lung (MISS LLUNG)
Right eye (MISS R EYE)	☐ Right lung (MISS RLUNG)
Ear, nonspecific (MISS EAR)	☐ Appendix (MISS APPNX)
Left ear (MISS L EAR)	☐ Gallbladder (MISS GALL)
Right ear (MISS R EAR)	☐ Intestines (MISS INTES)
Nose (MISS NOSE)	☐ Kidney, nonspecific (MISS KID)
Adenoids (MISS ADND)	☐ Kidney, left (MISS L KID)
Tongue (MISS TONG)	☐ Kidney, right (MISS R KID)
Tonsils (MISS TONSL)	☐ Pancreas (MISS PANCR)
Larynx (MISS LRYNX)	☐ Spleen (MISS SPLEN)
Thyroid (MISS THYRD)	☐ Stomach (MISS STOMA)
	□ Ovaries (MISS OVARS)
VERTEBRA(E)	□ Ovary, nonspecific (MISS OVARY)
Missing vertebra(e), nonspecific (MISS VRT)	☐ Left ovary (MISS LOVAR)
Missing cervical vertebra(e) (MISS C VRT)	☐ Right ovary (MISS ROVAR)
Missing lumbar vertebra(e) (MISS L VRT)	Uterus (MISS UTRUS)
	□ Prostate (MISS PROST)
ARMS	□ Penis (MISS PENIS)
Arm, nonspecific (MISS ARM)	☐ Testicle, nonspecific (MISS TES)
Left arm (MISS L ARM)	☐ Left testis (MISS LTES)
Lower left arm (MISS LLARM)	☐ Right testis (MISS R TES)
Right arm (MISS R ARM)	inglit testis (Miss N 125)
Lower right arm (MISS LRARM)	LEGS
Hand, nonspecific (MISS HAND)	☐ Leg, nonspecific (MISS LEG)
Left hand (MISS L HND)	☐ Left leg (MISS L LEG)
Right hand (MISS R HND)	□ Lower left leg (MISS LLLEG)
Finger(s), nonspecific (MISS FGR)	☐ Right leg (MISS R LEG)
Finger(s), left hand (MISS L FGR)	☐ Lower right leg (MISS LRLEG)
Finger(s), right hand (MISS R FGR)	☐ Foot, nonspecific (MISS FOOT)
Finger joint(s), nonspecific (MISS FJT)	☐ Left foot (MISS L FT)
Finger joint(s), left hand (MISS L FJT)	☐ Right foot (MISS R FT)
Finger joint(s), right hand (MISS R FJT)	☐ Toe(s), nonspecific (MISS TOE)
	☐ Toe(s), left foot (MISS L TOE)
TORSO	☐ Toe(s), right foot (MISS R TOE)
Breast, nonspecific (MISS BRST)	
Breasts (MISS BRSTS)	
Left breast (MISS LBRST)	

Rev 4/13

☐ Right breast (MISS RBRST)

Agency Cas	se #	
Agency Cas	νC #	

Moles (MOLE)

HEAD	TORSO
Head, nonspecific (MOLE HEAD)	☐ Chest (MOLE CHEST)
Forehead (MOLE FHD)	☐ Breast, nonspecific (MOLE BRST)
Eye, nonspecific (MOLE EYE)	☐ Left breast (MOLE LBRST)
Left eyebrow/left eye area (MOLE L EYE)	☐ Right breast (MOLE RBRST)
Right eyebrow/right eye area (MOLE R EYE)	☐ Abdomen (MOLE ABDOM)
Ear, nonspecific (MOLE EAR)	☐ Back (MOLE BACK)
Left ear (MOLE L EAR)	☐ Buttocks, nonspecific (MOLE BUTTK)
Right ear (MOLE R EAR)	☐ Left buttock (MOLE L BUT)
Face, nonspecific (MOLE FACE)	☐ Right buttock (MOLE R BUT)
Cheek, face, nonspecific (MOLE CHK)	☐ Hip, nonspecific (MOLE HIP)
Left cheek, face (MOLE L CHK)	☐ Left hip (MOLE L HIP)
Right cheek, face (MOLE R CHK)	☐ Right hip (MOLE R HIP)
Nose (MOLE NOSE)	☐ Penis (MOLE PENIS)
Lip, nonspecific (MOLE LIP)	☐ Groin area (MOLE GROIN)
Upper lip (MOLE U LIP)	,
Lower lip (MOLE L LIP)	LEGS
Chin (MOLE CHIN)	☐ Thigh, nonspecific (MOLE THGH)
Neck (MOLE NECK)	☐ Left thigh (MOLE L THG)
	☐ Right thigh (MOLE R THG)
SHOULDERS	☐ Leg, nonspecific (MOLE LEG)
Shoulder, nonspecific (MOLE SHLD)	☐ Left leg (MOLE L LEG)
Left shoulder (MOLE L SHD)	☐ Right leg (MOLE R LEG)
Right shoulder (MOLE R SHD)	☐ Knee, nonspecific (MOLE KNEE)
	☐ Left knee (MOLE KNE)
ARMS	☐ Right knee (MOLE R KNE)
	☐ Calf, nonspecific (MOLE CALF)
	☐ Left calf (MOLE L CALF)
	☐ Right calf (MOLE R CALF)
Left upper arm (MOLE UL ARM)	-
Left forearm (MOLE LF ARM)	☐ Foot, nonspecific (MOLE FOOT)☐ Left foot (MOLE L FT)
Right arm (MOLE R ARM)	☐ Right foot (MOLE R FT)
Right upper arm (MOLE UR ARM)	☐ Ankle, nonspecific (MOLE ANKL)
Right forearm (MOLE RF ARM)	☐ Left ankle (MOLE L ANK)
Elbow, nonspecific (MOLE ELBOW)	☐ Right ankle (MOLE R ANK)
Left elbow (MOLE L ELB)	☐ Toe(s), nonspecific (MOLE TOE)
Right elbow (MOLE R ELB	☐ Toe(s), Horispecific (MOLE LTOE)
Wrist, nonspecific (MOLE WRS)	☐ Toe(s), right foot (MOLE R TOE)
Left wrist (MOLE L WRS)	i loe(s), right loot (MOLE R loc)
Right wrist (MOLE R WRS)	
Hand, nonspecific (MOLE HAND)	
Left hand (MOLE L HND)	
Right hand (MOLE R HND)	
Finger, nonspecific (MOLE FGR)	
Finger(s), left hand (MOLE L FGR)	
Finger(s), right hand (MOLE R FGR)	

NCIC Unidentified Person File Data Collection Entry Guide

Agency Case #

Needle ("Track") Marks (NM)

SHOULDERS		TORSO - CONTINUED
Shoulder, nonspecific (NM SHLD)		Left buttock (NM L BUTTK)
Left shoulder (NM L SHLD)		Right buttock (NM R BUTTK)
Right shoulder (NM R SHLD)		Hip, nonspecific (NM HIP)
		Left hip (NM L HIP)
ARMS		Right hip (NM R HIP)
Arm, nonspecific (NM ARM)		
Left arm (NM L ARM)		LEGS
Arm, upper left (NM UL ARM)		Thigh, nonspecific (NM THIGH)
Arm, lower left (NM LL ARM)		
Right arm (NM R ARM)		Right thigh (NM R THIGH)
Arm, upper right (NM UR ARM)		
Arm, lower right (NM LR ARM)		. (.) (
Elbow, nonspecific (NM ELBOW)		
Left elbow (NM L ELB)		
Right elbow (NM R ELB)		
Wrist, nonspecific (NM WRIST)		
Left wrist (NM L WRIST)		
Right wrist (NM R WRIST)		
Hand, nonspecific (NM HAND)		
Left hand (NM L HND)		
Right hand (NM R HND)		
Finger(s), nonspecific (NM FGR)		
Finger(s), left hand (NM L FGR)		
Finger(s), right hand (NM R FGR)		
		Right foot (NM R FOOT)
TORSO		_
Penis (NM PENIS)		
Groin (NM GROIN)		Toe(s), left foot (NM L TOE)
Buttock, nonspecific (NM BUTTK)		Toe(s), right foot (NM R TOE)
	Other Physical C	haracteristics
Bald/balding (BALD)		Dimples, chin (DIMP CHIN)
Hair implants (HAIR IMPL)		Cleft chin (CLEFT CHIN)
Pierced eyebrow, nonspecific (PRCD EYE)		Pierced lip, nonspecific (PRCD LIP)
Pierced left eyebrow (PRCD L EYE)		Pierced upper lip (PRCD ULIP)
Pierced right eyebrow (PRCD R EYE)		Pierced lower lip (PRCD LLIP)
Pierced ears (PRCD EARS)		Pierced tongue (PRCD TONGU)
Pierced left ear (PRCD L EAR)		Stutters (STUTTERS)
Pierced right ear (PRCD R EAR)		Pierced nipple, nonspecific (PRCD NIPPL)
Pierced ear, one, nonspecific (PRCD EAR)		Pierced left nipple (PRCD L NIP)
Pierced nose (PRCD NOSE)		
Freckles (FRECKLES)		Pierced abdomen (PRCD ABDMN)
Dimples, face (DIMP FACE)		
Dimples, cheek, face (DIMP CHEEK)		Pierced genitalia (PRCD GNTLS)
Dimples, left cheek, face (DIMP L CHK)		Transsexual* (TRANSSXL)
Dimples, right cheek, face (DIMP R CHK)		Transvestite (TRANSVST)
		. ,

^{*} Miscellaneous Field should indicate sex at birth and the NCIC record should indicate sex at the time report is filed.

For example, agencies should enter data on an unidentified person that was born a male and is now a female as male in the Miscellaneous Field and female in the NCIC record.

Agency C	ase #	

Scars (SC)

HEAD	TORSO
Head, nonspecific (SC HEAD)	Chest (SC CHEST)
Forehead (SC FHD)	Breast, nonspecific (SC BREAST)
Face, nonspecific (SC FACE)	Left breast (SC L BRST)
Cheek, nonspecific (SC CHK)	Right breast (SC R BRST)
Left cheek (SC L CHK)	Abdomen (SC ABDOM)
Right cheek (SC R CHK)	Back (SC BACK)
Pockmarks (POCKMARKS)	Buttocks, nonspecific (SC BUTTK)
Eyebrow, nonspecific (SC EYE)	Left buttock (SC L BUTTK)
Left eyebrow/left eye area (SC L EYE)	Right buttock (SC R BUTTK)
Right eyebrow/right eye area (SC R EYE)	Hip, nonspecific (SC HIP)
Ear, nonspecific (SC EAR)	Left hip (SC L HIP)
Left ear (SC L EAR)	Right hip (SC R HIP)
Right ear (SC R EAR)	Penis (SC PENIS)
Nose (SC NOSE)	Groin (SC GROIN)
Lip, nonspecific (SC LIP)	
Upper lip (SC UP LIP)	LEGS
Lower lip (SC LOW LIP)	Leg, nonspecific (SC LEG)
Chin (SC CHIN)	Left leg (SC L LEG)
Neck (SC NECK)	Right leg (SC R LEG)
	Thigh, nonspecific (SC THGH)
SHOULDERS	Left thigh (SC L THGH)
Shoulder, nonspecific (SC SHLD)	Right thigh (SC R THGH)
Left shoulder (SC L SHLD)	Knee, nonspecific (SC KNEE)
Right shoulder (SC R SHLD)	Left knee (SC L KNE)
	Right knee (SC R KNE)
ARMS	Calf, nonspecific (SC CALF)
Arm, nonspecific (SC ARM)	Left calf (SC L CALF)
Forearm, nonspecific (SC F ARM)	Right calf (SC R CALF)
Left arm, nonspecific (SC L ARM)	Ankle, nonspecific (SC ANKL)
Left upper arm (SC UL ARM)	Left ankle (SC L ANKL)
Left forearm (SC LF ARM)	Right ankle (SC R ANKL)
Right arm, nonspecific (SC R ARM)	Foot, nonspecific (SC FOOT)
Right upper arm (SC UR ARM)	Left foot (SC L FT)
Right forearm (SC RF ARM)	Right foot (SC R FT)
Elbow, nonspecific (SC ELBOW)	Toe(s), nonspecific (SC TOE)
Left elbow (SC L ELB)	Toe, left foot (SC L TOE)
Right elbow (SC R ELB)	Toe, right foot (SC R TOE)
Wrist, nonspecific (SC WRIST)	ide, right loot (3C N TOL)
Left wrist (SC L WRIST)	
Right wrist (SC R WRIST)	
Hand, nonspecific (SC HAND)	
Left hand (SC L HND)	
Right hand (SC R HND)	
Finger, nonspecific (SC FGR)	
Finger(s), left hand (SC L FGR)	
Finger(s), right hand (SC R FGR)	

Skin Discoloration (including birthmarks) (DISC)

HEAD		TORSO
Head, nonspecific (DISC HEAD)		Chest (DISC CHEST)
Forehead (DISC FHD)		Breast, nonspecific (DISC BRST)
Face, nonspecific (DISC FACE)		Left breast (DISC L BRS)
Cheek, face, nonspecific (DISC CHEEK)		Right breast (DISC R BRS)
Left cheek, face (DISC L CHK)		Abdomen (DISC ABDOM)
Right cheek, face (DISC R CHK)		Back (DISC BACK)
Eyebrow, nonspecific (DISC EYE)		Buttocks, nonspecific (DISC BUTTK)
Left eyebrow/left eye area (DISC L EYE)		Left buttock (DISC L BUT)
Right eyebrow/right eye area (DISC R EYE)		Right buttock (DISC R BUT)
Ear, nonspecific (DISC EAR)		Hip, nonspecific (DISC HIP)
Left ear (DISC L EAR)		Left hip (DISC L HIP)
Right ear (DISC R EAR)		Right hip (DISC R HIP)
Nose (DISC NOSE)		Penis (DISC PENIS)
Lip, nonspecific (DISC LIP)		Groin (DISC GROIN)
Upper lip (DISC U LIP)		
Lower lip (DISC L LIP)		LEGS
Chin (DISC CHIN)		Leg, nonspecific (DISC LEG)
Neck (DISC NECK)		Left leg (DISC L LEG)
		Right leg (DISC R LEG)
SHOULDERS		Thigh, nonspecific (DISC THGH)
Shoulder, nonspecific (DISC SHLD)		Left thigh (DISC LTHGH)
Left shoulder (DISC LSHLD)		Right thigh (DISC RTHGH)
Right shoulder (DISC RSHLD)		Knee, nonspecific (DISC KNEE)
		Left knee (DISC LKNE)
ARMS		Right knee (DISC RKNE)
Arm, nonspecific (DISC ARM)	П	Calf, nonspecific (DISC CALF)
Left Arm (DISC L ARM)		Left calf (DISC L CALF)
Arm, upper left (DISC UL ARM)		Right calf (DISC R CALF)
Arm, left forearm (DISC LF ARM)		Ankle, nonspecific (DISC ANKL)
Right arm (DISC R ARM)		Left ankle (DISC L ANK)
Arm, upper right (DISC UR ARM)		Right ankle (DISC R ANK)
Arm, right forearm (DISC RF ARM)		Foot, nonspecific (DISC FOOT)
Forearm, nonspecific (DISC F ARM)		Left foot (DISC L FT)
Elbow, nonspecific (DISC ELBOW)		Right foot (DISC R FT)
Left elbow (DISC L ELB)		Toe(s), nonspecific (DISC TOE)
Right elbow (DISC R ELB)		Toe(s), left foot (DISC L TOE)
Wrist, nonspecific (DISC WRIST)		Toe(s), right foot (DISC R TOE)
Left wrist (DISC L WRS)		10c(3), 11g111100t (B13C111102)
Right wrist (DISC R WRS)		
Hand, nonspecific (DISC HAND)		
Left hand (DISC L HND)		
Right hand (DISC R HND)		
Finger, nonspecific (DISC FGR)		
Finger(s), left hand (DISC L FGR)		
Finger(s), right hand (DISC R FGR)		

Agency	Case	#
--------	------	---

Tattoos (TAT)

HEAD	TORSO
Head, nonspecific* (TAT HEAD)	Chest (TAT CHEST)
Forehead (TAT FHD)	Breast (TAT BREAST)
Face, nonspecific* (TAT FACE)	Left breast (TAT L BRST)
Eye, nonspecific (TAT EYE)	Right breast (TAT R BRST)
Left eye (TAT L EYE)	Abdomen (TAT ABDOM)
Right eye (TAT R EYE)	Back (TAT BACK)
Cheek, face, nonspecific (TAT CHEEK)	Buttocks (TAT BUTTK)
Left cheek, face (TAT L CHK)	Left buttock (TAT L BUTK)
Right cheek, face (TAT R CHK)	Right buttock (TAT R BUTK)
Ear, nonspecific (TAT EAR)	Hip, nonspecific (TAT HIP)
Left ear (TAT L EAR)	Left hip (TAT L HIP)
Right ear (TAT R EAR)	Right hip (TAT R HIP)
Nose (TAT NOSE)	Penis (TAT PENIS)
Lip, nonspecific (TAT LIP)	Groin area (TAT GROIN)
Upper lip (TAT UP LIP)	
Lower lip (TAT LW LIP)	LEGS
Chin (TAT CHIN)	Leg, nonspecific* (TAT LEG)
Neck (TAT NECK)	Left leg, nonspecific* (TAT L LEG)
	Right leg, nonspecific* (TAT R LEG)
SHOULDERS	Thigh, nonspecific (TAT THGH)
Shoulder, nonspecific (TAT SHLD)	Left thigh (TAT L THGH)
Left shoulder (TAT L SHLD)	Right thigh (TAT R THGH)
Right shoulder (TAT R SHLD)	Knee, nonspecific (TAT KNEE)
	Left knee (TAT L KNE)
ARMS	Right knee (TAT R KNE)
Arm, nonspecific* (TAT ARM)	Calf, nonspecific (TAT CALF)
Left arm* (TAT L ARM)	Left calf (TAT L CALF)
Right arm* (TAT R ARM)	Right calf (TAT R CALF)
Upper left arm (TAT UL ARM)	Ankle, nonspecific (TAT ANKL)
Upper right arm (TAT UR ARM)	Left ankle (TAT L ANKL)
Forearm, nonspecific (TAT FARM)	Right ankle (TAT R ANKL)
Left forearm (TAT LF ARM)	Foot, nonspecific (TAT FOOT)
Right forearm (TAT RF ARM)	Left foot (TAT L FOOT)
Elbow, nonspecific (TAT ELBOW)	Right foot (TAT R FOOT)
Left elbow (TAT LELBOW)	Toe(s), nonspecific (TAT TOE)
Right elbow (TAT RELBOW)	Toe(s), left foot (TAT L TOE)
Wrist, nonspecific (TAT WRS)	Toe(s), right foot (TAT R TOE)
Left wrist (TAT L WRS)	
Right wrist (TAT R WRS)	FULL BODY
Hand, nonspecific (TAT HAND)	Full body** (TAT FLBODY)
Left hand (TAT L HND)	•
Right hand (TAT R HND)	
Finger, nonspecific (TAT FNGR)	
Finger(s), left hand (TAT L FGR)	
Finger(s), right hand (TAT R FGR)	

^{*} Use the Miscellaneous Field to further describe the location of the tattoo.

Removed Tattoos (RTAT)

	HEAD		
	Head, nonspecific* (RTAT HEAD)		TORSO
	Forehead (RTAT FHD)		Chest (RTAT CHEST)
	Face, nonspecific* (RTAT FACE)		Breast (RTAT BRST)
	Eye, nonspecific (RTAT EYE)		Left breast (RTAT LBRST)
	Left eye (RTAT L EYE)		Right breast (RTAT RBRST)
	Right eye (RTAT R EYE)		Abdomen (RTAT ABDM)
	Cheek, face, nonspecific (RTAT CHEEK)	Ш	Back (RTAT BACK)
	Left cheek (RTAT L CHK)		Buttocks (RTAT BUTTK)
	Right cheek (RTAT R CHK)		Left buttock (RTAT LBUTK)
	Ear, nonspecific (RTAT EAR)		Right buttock (RTAT RBUTK)
	Left ear (RTAT L EAR)		Hip, nonspecific (RTAT HIP)
	Right ear (RTAT R EAR)		Left hip (RTAT L HIP)
	Nose (RTAT NOSE)		Right hip (RTAT R HIP)
	Lip, nonspecific (RTAT LIP)		Penis (RTAT PENIS)
	Upper lip (RTAT UPLIP)		Groin area (RTAT GROIN)
	Lower lip (RTAT LWLIP)		
	Chin (RTAT CHIN)		LEGS
	Neck (RTAT NECK)		Leg, nonspecific* (RTAT LEG)
			Left leg* (RTAT L LEG)
	SHOULDERS		Right leg* (RTAT R LEG)
	Shoulder, nonspecific (RTAT SHLD)		Thigh, nonspecific (RTAT THGH)
	Left shoulder (RTAT LSHLD)		Left thigh (RTAT LTHGH)
	Right shoulder (RTAT RSHLD)		Right thigh (RTAT RTHGH)
			Knee, nonspecific (RTAT KNEE)
	ARMS		Left knee (RTAT LKNE)
	Arm, nonspecific* (RTAT ARM)		Right knee (RTAT RKNE)
	Left arm* (RTAT L ARM)		Calf, nonspecific (RTAT CALF)
	Right arm* (RTAT R ARM)		Left calf (RTAT LCALF)
	Upper left arm (RTAT ULARM)		Right calf (RTAT RCALF)
	Upper right arm (RTAT URARM)		Ankle, nonspecific (RTAT ANKL)
	Forearm, nonspecific (RTAT FARM)		Left ankle (RTAT LANKL)
	Left forearm (RTAT LFARM)		Right ankle (RTAT RANKL)
	Right forearm (RTAT RFARM)		Foot, nonspecific (RTAT FOOT)
	Elbow, nonspecific (RTAT ELBOW)		Left foot (RTAT LFOOT)
	Left elbow (RTAT L ELB)		Right foot (RTAT RFOOT)
	Right elbow (RTAT R ELB)		Toe(s), nonspecific (RTAT TOE)
	Wrist, nonspecific (RTAT WRS)		Toe(s), left foot (RTAT L TOE)
	Left wrist (RTAT LWRS)		Toe(s), right foot (RTAT R TOE)
	Right wrist (RTAT RWRS)		_
	Hand, nonspecific (RTAT HAND)		FULL BODY
	Left hand (RTAT L HND)		Full body** (RTAT FLBOD)
	Right hand (RTAT R HND)		,
	Finger, nonspecific (RTAT FNGR)		
	Left finger(s) (RTAT L FGR)		
	Right finger(s) (RTAT R FGR)		
_			

^{*} Use the Miscellaneous Field to further describe the location of the removed tattoos.

Medical Conditions and Diseases (MC)

	Acne (MC ACNE)		Kidney conditions/diseases (MC KIDNEY)
	Alcoholism (MC ALCOHOL)		Liver disease (includes cirrhosis and hepatitis) (MC LIVER)
	Allergies including asthma (MC ALLERGY)		Nervous conditions (includes seizures, stroke, senility, and mental
	Alzheimer's Disease (MC ALZHMRS)		retardation) (MC NERVOUS)
	Arthritis (MC ARTHRTS)		Neurological conditions/diseases (includes Cerebral Palsy, epilepsy,
	Attention Deficit Disorder (MC ADD)		Multiple Sclerosis, and Parkinson's Disease) (MC NRLGCAL)
	Behavior Disorder (past and present, includes autism, depression,		Paraplegic (MC PARPLGC)
	· · · · · · · · · · · · · · · · · · ·	_	Quadriplegic (MC QUADPLG)
Ш	_		Pregnancy, present (MC PREGNAN)
	hemophilia, leukemia, and sickle cell anemia) (MC BLOOD)		Pregnancy, past (MC PASTPRE)
	Cancer (MC CANCER)	Ш	Pulmonary/lung diseases (includes emphysema and Cystic Fibrosis
	Diabetic (MC DIABTIC)		(MC PLMNARY) Thyroid conditions/diseases (MC THYROID)
	Down's Syndrome (MC DOWNSYN)		Skin disorders (includes psoriasis and eczema) (MC SKIN)
	Drug Abuse (MC DRUGAB) Eating Disorders (includes anorexia nervosa and bulimia)		Tuberculosis (MCTB)
ш	(MC EATDIS)		Tourette's Syndrome (MCTOURETE)
П	Heart/circulatory diseases (includes high blood pressure, heart failure		Other medical disorders/conditions not listed above* (MC OTHER)
ш	heart attack, hardening of the arteries, and circulation problems)	:,L	Other medical disorders/conditions not listed above (Mc Offich)
	(MC HEART)		
	Information for entering agency:		
	* Identify other medical disorders/condition	ıs. nı	ot listed above, in the Miscellaneous Field.
	, , , , , , , , , , , , , , , , , , , ,	-,	
	Therapeutic	D	rugs (TD)
	Analgories, pain religyors (includes Daryon Acetaminenhon and		Cardiac heart medications (includes Digitalis and Digavia)
ш	Analgesics - pain relievers (includes Darvon, Acetaminophen, and Aspirin) (TD ANALGES)		Cardiac - heart medications (includes Digitalis and Digoxin) (TD CARDIAC)
П			Hypnotics - sleeping aids (includes Barbiturates, Chloral Hydrate, and
	Anticonvulsants - seizure medicines (includes Dilantin, Mysoline, and		Glutethemide) (TD HYPNOTI)
	Phenobarbital) (TD ACONVUL)	_	Insulin (TD INSULIN)
П	Antidepressants - mood lifters (includes Amitriptylene, Elavil, Prozac,		
_	Norpramine, Triavil and Zoloft) (TD ADEPRES)		Tranquilizers (includes Valium, Thorazine, and Stellazine)
	Anti-inflammatory medication (TD ANTINFL)	_	(TD TRANQUI)
	Bronchial dilators (includes inhalers) (TD BRNCHDL)		Other therapeutic medications* (TD OTHER)
	, , , , , , , , , , , , , , , , , , , ,		
	Information for entering agency:		
	${\it *ldentify other the rapeutic medications,}\\$	not	listed above, in the Miscellaneous Field.
			(2.1)
	Drugs of A	۱d	use (DA)
	Alcohol (DA ALCOHOL)		Narcotics (includes Heroin, Morphine, Dilaudid, Methadone)
	Amphetamines (includes stimulants) (DA AMPHETA)		(DA NARCOTI)
	Barbiturates (DA BARBITU)		Paint (includes thinner) (DA PAINT)
	Cocaine (includes crack) (DA COCAINE)		Ritalin (DA RITALIN)
	Glue (DA GLUE)		Rohypnol (brand name for Flunitrazepam, also referred to as
	Hallucinogens (DA HALLUCI)		"rophies", "roofies", "ruffies", and "roche") (DA ROHYPNL)
	Marijuana (DA MARIJUA)		Other drugs of abuse* (DA OTHER)

^{*} Identify other drugs of abuse, not listed above, in the Miscellaneous Field.

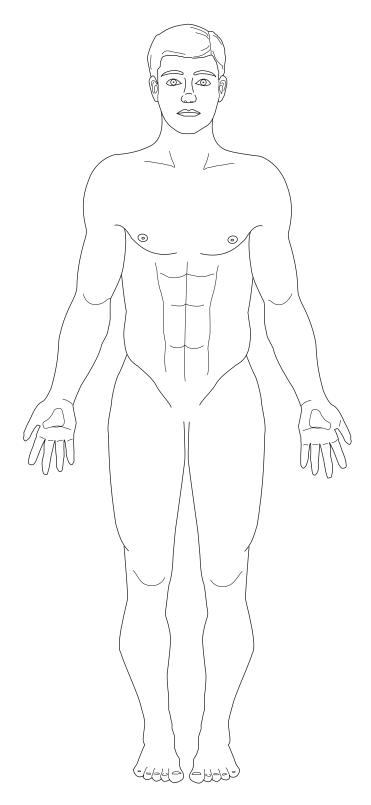
Agency Case #	

JEWELRY TYPE (JWT)

The following is a list of personal accessories. Please review the list carefully and place a check mark (X) in the box beside any item that the unidentified person had in his/her possession. Describe each item in detail in the space provided.

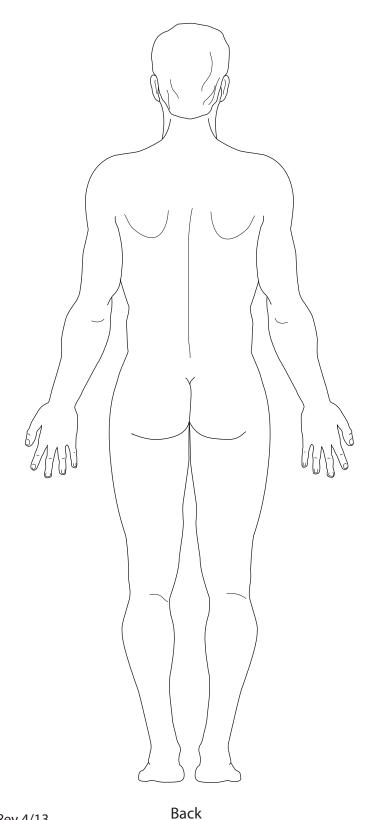
Jewelry Type	Description of item
Ankle bracelet (AB) (includes ankle bracelet with pendant)	
Backpack (BK)	
Belt buckle (BB)	
Broach or pin (BP)	
Cigarette lighter, holder, or case (CL)	
Comb (includes hair combs and picks) (CO)	
Cuff links (CU)	
Earrings (ER) (includes clasp, pierced, and pendant earrings)	
Key chain (KC)	
Money clip (MC)	
Necklace (NE) (includes necklaces with pendant or watch)	
Pocket knife (PK)	
Pocket watch chain (fob) or vest chain (PC)	
Ring (RI)	
Tie chain, clasp, or tack (TC)	
Wallet or purse (WP)	
Watch (WA) (includes wrist, pocket, or stopwatch)	
Wrist bracelets having pendants (WB) (includes ID and medical alert bracelets)	

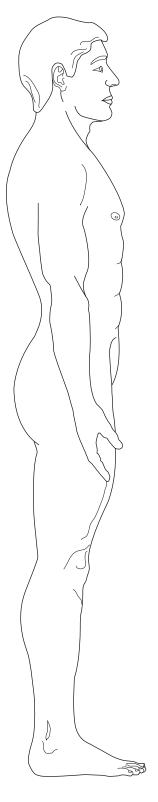
Male External Characteristics Body Diagram Indicate scars, marks, tattoos, and other characteristics directly on the images below.



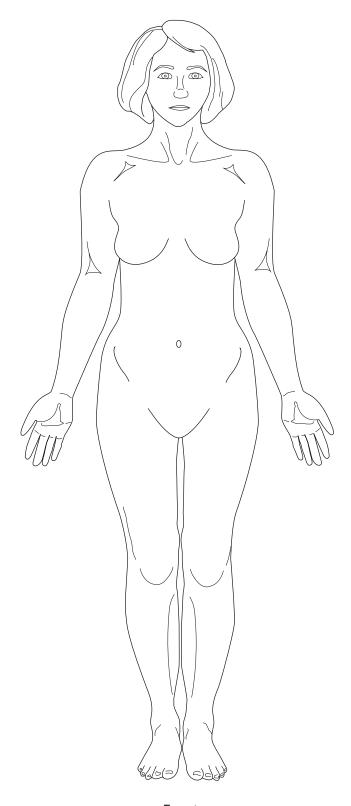


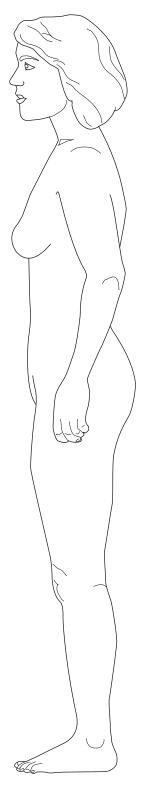
Male External Characteristics Body Diagram Indicate scars, marks, tattoos, and other characteristics directly on the images below.



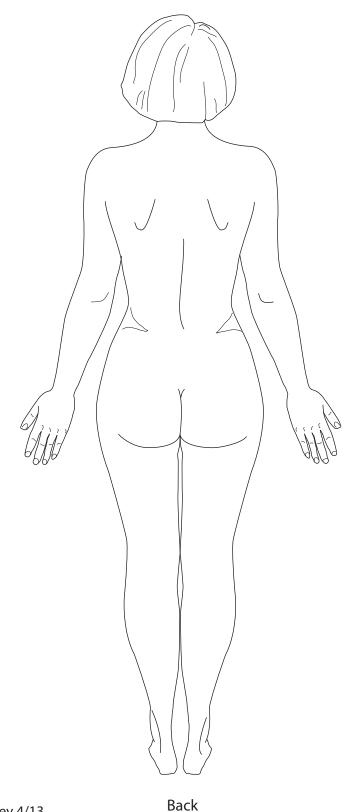


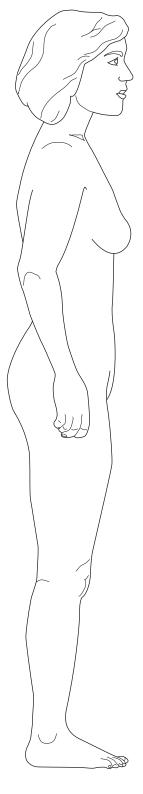
Female External Characteristics Body Diagram Indicate scars, marks, tattoos, and other characteristics directly on the images below.





Female External Characteristics Body Diagram Indicate scars, marks, tattoos, and other characteristics directly on the images below.





Agency Case #	‡

Internal Characteristics Coding Sheet

This sheet may be used by the medical examiner/coroner to list or describe additional characteristics th not be readily visible, such as surgical procedures and missing organs. Information documented on thi should be coded by the NCIC operator and added to the unidentified person record.		

Images

Images that may assist in identifying a unidentified person should be entered into NCIC and associated with the unidentified person record.

The types of images that can be stored for a unidentified person are mugshot, signature, and identifying images.

Mugshot: Only one mugshot may be entered per record.

Signature: Only one signature may be entered per record.

Identifying Not more than ten identifying images (other than mugshot and signature) may be associated

Images: with one record.

Agency Case	± #

CODING DENTAL CHARACTERISTICS Letter to Dentist

Dear Doctor:

This section was designed to facilitate the collection of dental data to be entered into the National Crime Information Center (NCIC). These dental data will be compared to dental characteristics stored in the NCIC Wanted Person and Missing Person Files to generate a candidate list of potential matching records. It should take you only a few minutes to complete the NCIC Dental Coding Form if you already gathered the appropriate information concerning the unidentified individual or remains.

Since radiographs are the most widely used comparison medium for the dental identification of unidentified human remains, your experience and expertise in taking and reviewing radiographs plays an important role in the gathering of identification evidence. Guidelines for the specific radiographs that need to be taken are found on page 28 of this packet. Photographs, either conventional or digital, can also be helpful in the identification process as explained on page 28 of this packet.

Because radiographs are two dimensional, it is also important that you perform a thorough visual examination to record the specific condition of the dentition. A worksheet for your notes in regard to each tooth is also contained in this packet on page 29. Using this worksheet will enable you to combine the information obtained from the visual examination with the information observed in the radiographs to provide an accurate dental profile of those teeth that have been recovered. Once you have completed the worksheet, you can easily transfer your notes to the NCIC Unidentified Person Dental Coding Report found on page 30.

Thank you for your careful completion of this report. Please be sure to retain all dental records for future comparison purposes. You should provide the original (or diagnostic copies of) radiographs, photographs, and documentation to the investigating agency and the medical examiner/coroner of jurisdiction.

If you have any questions regarding the reporting of a condition, contact the FBI's CJIS Division at (304) 625-3000.

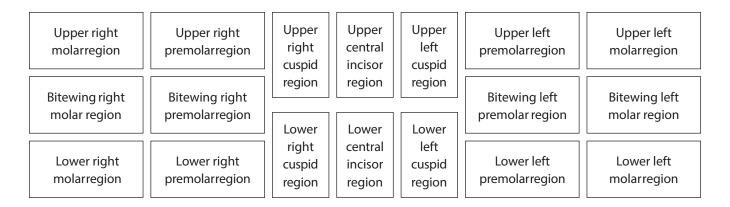
Dental Data Checklist (to be completed by dentist)

Panoramic Radiograph if possible. (See page 28.)
Full Mouth Series of Radiographs. (See page 28.)
Photographs of Oral Structures. (See page 28.)
Completed Dental Conditions Worksheet. (See page 29.)
Completed NCIC Unidentified Person Dental Report. (See page 30.)

Dental Radiograph Guidelines for Unidentified Remains

All periapical radiographs should show the complete crown and root tips with surrounding tissue. Avoid elongation and foreshortening as much as possible.
Radiographs should be taken of region even if teeth are missing.
Use bisecting angle or parallel technique.
Obtain panoramic radiographs whenever possible. (Usually only possible in skeletal remains.)
Submit one set of original radiographs and completed charting to the medical examiner or coroner of jurisdiction.

Guide to Full Mouth Radiographic Series



Recommended Dental Photographs

Photographs are occasionally used to help identify unidentified persons. This can be done by comparing the alignment and shape of the visible teeth in an antemortem photograph to those same characteristics present in the recovered human remains. Photographic superimposition of the head over photographs of possible candidates may also be useful. Multiple photographs, either conventional or digital are recommended. At a minimum, the following photographic views should be taken:

- 1. View of Anterior Teeth (cuspid to cuspid) showing incisal edges and alignment.
- 2. Frontal View of Head.
- 3. Right and Left Lateral View of Dentition.
- 4. Occlusal View of Dentition Upper and Lower.

Agency Case #	

DENTAL CONDITION WORKSHEET

(to be completed by dentist)

You should fill out this chart following the complete visual examination of the dentition and review of the dental radiographs taken of the unidentified individual or remains. You should number the teeth following the format of the Universal numbering system with tooth #1 being the upper right third molar, tooth #16 being the upper left third molar, tooth #17 being the lower left third molar and tooth #32 being the lower right third molar. In your descriptions of the restorations present, you should include the surfaces involved (M, O, D, F, L), the restorative material used, such as amalgam, gold, porcelain, composite, temporary cement, and any other conditions that may be observed, such as endodontic treatment, pin retention, orthodontic brackets or bands. You must not leave any tooth numbers blank. If the tooth has no restorations, note it as "virgin" or "present, no restoration." Note other significant dental information at the bottom of this chart or on an additional sheet of paper, which you should attach to this worksheet.

1	32
2	31
3	30
4	29
5	28
6	27
7	26
8	25
9	24
10	23
11	22
12	21
13	20
14	19
15	18
16	17
Additional Dental Information:	

NCIC Unidentified Person Dental Report

		NCIC #: DateCompleted:			
ddress:					
elephone#:		Email Address:			
Rays Available? ☐ Yes ☐ No	Dental Mo	dels Available? 🗆 Yes 🗀 No	Dental Photographs Av	vailable? □ Yes □ No	
CTION 2	DEI	NTAL CHARACTERISTICS			
Upper Right			Lower	Right	
01 (18)			32 (48)		
02 (17)			31 (47)		
03 (16)			30 (46)		
04 (15)	(A)	(Numbers in parentheses	29 (45)		
05 (14)	(B)	romander FDI (vetore)	28 (44)	(S)	
06 (13)	(C)	represent FDI System.)	27 (43)	(R)	
07 (12)	(D)		26 (42)	(Q)	
08 (11)	(E)		25 (41)	(P)	
Upper Left		// - + +	Lowe	er Left	
09 (21)	(F)	(Letters in parentheses	24 (31)	(O)	
10 (22)	I .	represent deciduous	23 (32)	(N)	
11 (23)	(H)	represent decidadas	22 (33)	(M)	
12 (24)	(I)	dentition.)	21 (34)	(L)	
13 (25)	(J)		20 (35)	(K)	
14 (26)			19 (36)		
15 (27)			18 (37)		
16 (28)			17 (38)		
ECTION 3		DENTAL CODES			
X = Tooth has been removed or did not develop $F = Fa$		acial or Buccal Surface Restored			
V = Tooth is presen	L = L	L = Lingual Surface Restored			
M = Mesial Surface	Restored	C = L	C = Lab Processed or Prefabricated Restoration		
O = Occlusal/Incisa	l Surface Restored	R = E	R = Endodontic Treatment		
D = Distal Surface F	Restored	/ =	Postmortem Missing or No	ot Recovered (Default Code	
(*The codes V and / ar	e used differently ir	n the Unidentified Person Report	than in the Missing Perso	n Dental Report.)	
ECTION 4		DENTAL REMARKS			
☐ ALL (All 32 teeth are present	and unrestered)	☐ UNK (No dental inform	nation available)		
□ ALL (All 32 teeth are present	and unlestored)		iation available)		

General Procedures for Coding the Report

(to be completed by dentist)

Section 1:

- The NCIC # field should be completed by the investigating agency.
- The Medical Examiner/Coroner Case #, Completed by, Date Completed, Address, Telephone #, Email Address, X-Rays Available, Dental Models Available, and Dental Photographs Available fields should be completed by the individual filling out the report.

Section 2:

- If no dental information is available, go directly to Section 4 and check the UNK box. Do not enter any codes in the tooth fields.
- If all 32 teeth are present with no restorations, go directly to Section 4 and check the ALL box.
- Review pages 32 and 33 prior to completing the Dental Characteristics Section of the dental report.
- Tooth numbers are based on the Universal System. The corresponding Federation Dentaire Internationale (FDI) System numbering is depicted in parenthesis.
- Use all available dental evidence to capture the most accurate dental profile.
- Enter the appropriate code(s) next to the corresponding tooth number, 01–32, on the dental report.
- Each tooth must have one or more codes entered except when ALL or UNK is used in Section 4.

Section 3:

• Dental Codes. A more detailed explanation of these codes and their use is provided on page 32.

Section 4:

- Used for coding ALL or UNK.
 - If ALL is marked, NCIC will automatically code all teeth as V.
 - If UNK is marked, NCIC will automatically code all teeth as /. A dental comparison will not be performed by NCIC when this box is marked.
- Used for additional dental characteristics not captured in the dental codes listed in Section 3, for example, dental implants, removable dentures, orthodontic appliances. Specific tooth numbers are not always necessary, and key descriptive words are preferred.

Dental Codes and Descriptions

Primary Dental Codes - One or more codes must be entered for each tooth.

Code	Description
/	Default code for Unidentified Persons. Typically used when the tooth is not recovered. Also used when a portion of the tooth is remaining and it is impossible to determine if the clinical crown has been restored. Note: This code is used differently when coding dental characteristics for Missing Persons.
V	Virgin. Tooth is present and unrestored. This includes unerupted teeth such as wisdom or deciduous teeth. Note: This code is used differently when coding dental characteristics for Missing Persons.
Χ	Missing. Tooth has been extracted or is congenitally missing.
М	Mesial surface of the tooth has been restored.
0	Occlusal or Incisal surface of the tooth has been restored.
D	Distal surface of the tooth has been restored.
F	Facial or Buccal surface of the tooth has been restored.
L	Lingual surface of the tooth has been restored.

Secondary Dental Codes - Cannot be used independently. Must be used in conjunction with Primary codes.

Code	Description
С	Any laboratory processed restoration including crowns, inlays, onlays, and veneers. This code also includes prefabricated restorations such as stainless steel crowns, metal and acrylic temporary crowns, and porcelain processed veneers.
R	Root canal. Evidence is available to establish that an endodontic procedure has been started or completed.

Entry Rules for NCIC Dental Characteristics

The following rules apply to each tooth for the successful entry of dental characteristics into NCIC:

- 1. The DCH Field requires that a code or series of codes be entered for each tooth. The tooth number (01–32) must be followed by option A, B, or C:
 - A. One special character /, or one special character / followed by R.
 - B. One alphabetic character M, O, D, F, L, X, V.
 - C. Two to seven alphabetic characters M, O, D, F, L, C, and R.
- 2. Any combination of M, O, D, F, L should be entered in the sequence of M, O, D, F, L.
- 3. The R character should follow any combination of M, O, D, F, L, C or the / character.
- 4. The C character should follow any combination of M, O, D, F, L.
- 5. The only character that should be used with / is the R character.
- 6. The characters V and X should not be used with any combination of characters.
- 7. The characters M, O, D, F, L, C, R, /, V, and X may be used only once per numeric.

If you have any questions regarding the reporting of a condition, contact the FBI's CJIS Division at (304) 625-3000.