HATE CRIME

DEFINITION

The Texas Hate Crimes Act, Chapter 411.046 of the Texas Government Code, defines hate crimes as crimes that are motivated by prejudice, hatred, or advocacy of violence including, but not limited to, incidents for which statistics are or were kept under Public Law 101-275 (the Federal Hate Crimes Statistics Act). The federal law further defines hate crimes as crimes that manifest evidence of prejudice based on race, religion, sexual orientation, or ethnicity, and added in 1997, disability.

Violation against selected groups within Texas has been recognized as a threat to the safety of Texans. In an effort to quantify these incidents of bias crimes, the Texas Hate Crimes Act directed every law enforcement agency within Texas to report bias offenses to the Department of Public Safety.

ANALYSIS

Volume

The total number of reported Texas hate crime incidents in 2003 was 295. This represents a decrease of 14.2 percent when compared to 2002. These incidents involved 298 victims, 326 offenders, and resulted in a total of 310 offenses.

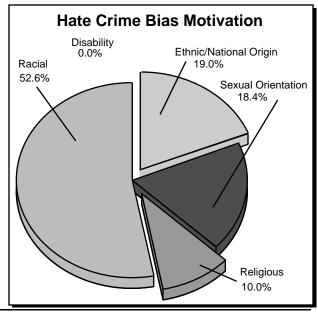
Hate Crime	2003	2002	% Change
Reported Incidents	295	344	-14.2%
Reported Victims	298	429	-30.5%
Reported Offenders	326	470	-30.6%
Reported Offenses	310	363	-14.6%

Bias Motivation

In 2003, the largest percentage of hate crime reports were racial in nature. The second most commonly reported bias motivation was ethnicity/national origin, the third most common bias motivation was sexual orientation, the fourth

most common form of hate crime was religious, and the fifth category was disability.

Hate Crime Bias Motivation			
Bias Nature	Group %	Bias Type	Volume (Offense)
		Anti-White	22
		Anti-Black	130
Racial	52.6%	Anti-Am. Indian/Alaskan Native	0
		Anti-Asian/Pacific Islander	8
		Anti-Multi-Racial	3
Ethnicity/		Anti-Arab	13
National	19.0%	Anti-Hispanic	29
Origin		Anti-Other Ethnic/Nat'l Origin	17
		Anti-Male Homosexual	44
Sexual		Anti-Female Homosexual	6
Orientation	18.4%	Anti-Homosexual	7
		Anti-Heterosexual	0
		Anti-Bisexual	0
		Anti-Jewish	20
		Anti-Catholic	4
		Anti-Protestant	1
Religious	10.0%	Anti-Islamic	4
		Anti-Other Religion	1
		Anti-Multi-Religious Group	1
		Anti-Athiest/Agnostic	0
Disability	0.0%	Anti-Physical	0
		Anti-Mental	0

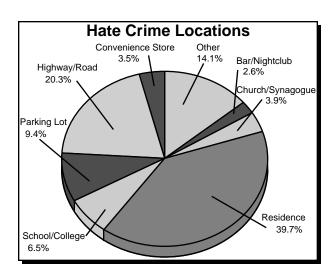


HATE CRIME 2003 CRIME IN TEXAS

Location

Residences and homes were the most frequently occurring locations of bias crimes during 2003. The second most common locations were highways, roads, streets and alleys, and the third most common were parking lots and garages.

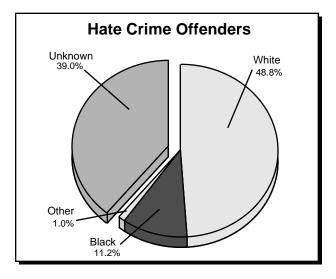
Hate Crime Location			
Location	Volume	%	
Air/Bus/Train Terminal	2	0.6%	
Bank/Savings and Loan	1	0.3%	
Bar/Nightclub	8	2.6%	
Church/Synagogue/Temple	12	3.9%	
Commercial/Office Building	3	1.0%	
Construction Site	2	0.6%	
Convenience Store	11	3.5%	
Department/Discount Store	1	0.3%	
Drug Store/Doctor's Office/Hospital	2	0.6%	
Field/Woods	0	0.0%	
Government/Public Building	3	1.0%	
Grocery/Supermarket	3	1.0%	
Highway/Road/Street/Alley	63	20.3%	
Hotel/Motel	2	0.6%	
Jail/Prison	4	1.3%	
Lake/Waterway	0	0.0%	
Liquor Store	0	0.0%	
Parking Lot/Garage	29	9.4%	
Rental Storage Facility	0	0.0%	
Residence/Home	123	39.7%	
Restaurant	3	1.0%	
School/College	20	6.5%	
Service/Gas Station	3	1.0%	
Specialty Store	6	1.9%	
Other/Unknown	9	2.9%	
TOTAL	310	100%	



Offenders

In 2003, 326 offenders were involved in incidents of hate crimes. Hate crime incidents can be perpetrated by multiple offenders of the same race. The following chart displays the suspected offenders' race totaling 295.

Hate Crime Offenders by Race			
Race	Volume	%	
White	144	48.8%	
Black	33	11.2%	
American Indian/Alaskan Native	0	0.0%	
Asian/Pacific Islander	2	0.7%	
Multi-Racial Group	1	0.3%	
Unknown	115	39.0%	
TOTAL	295	100%	



Victims

Information on the victims of hate crimes is limited to victim type. While bias motivation information identifies the offender's bias, it is important to note that the victim may not actually belong to the group the offender sought to harm. For this reason, information on the victims' actual group membership is not recorded.

Victim type, in the hate crime data collection program, is listed as: individual, business, financial institution, government, religious organization, society/public, other and unknown. Of these victim types, individuals were reported to be the main hate crime target.

2003 CRIME IN TEXAS HATE CRIME

Hate Crime Victim Type			
Victim Type	Volume	%	
Individual	281	90.6%	
Business	7	2.2%	
Financial Institution	0	0.0%	
Government	8	2.6%	
Religious Organization	11	3.6%	
Society/Pub lic	1	0.3%	
Other	2	0.7%	
Unknown	0	0.0%	
TOTAL	310	100%	

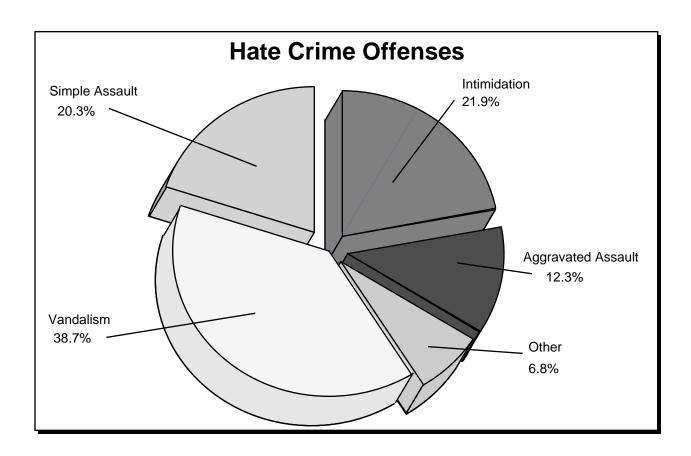
Offenses

Offense information in the hate crime data collection program are defined in accordance with federal Uniform Crime Reporting definitions and do not necessarily conform to Texas state definitions. Complete offense definitions are available in the appendix to this publication.

Hate crime offense information fall into the eight index crime categories -- murder, rape, robbery,

aggravated assault, burglary, larceny-theft, motor vehicle theft, and arson -- plus the non-index crimes of simple assault, intimidation and vandalism. Of these offense categories, aggravated assault, simple assault, intimidation and vandalism together accounted for 93 percent of all bias crime offenses.

Hate Crime Offenses			
Offenses	Volume	%	
Murder	1	0.3%	
Rape	0	0.0%	
Robbery	7	2.2%	
Aggravated Assault	38	12.3%	
Burglary	9	2.9%	
Larceny-Theft	2	0.7%	
Motor Vehicle Theft	0	0.0%	
Arson	2	0.7%	
Simple Assault	63	20.3%	
Intimidation	68	21.9%	
Vandalism	120	38.7%	
TOTAL	310	100%	



HATE CRIME 2003 CRIME IN TEXAS

2003 TEXAS HATE CRIME BY JURISDICTION

ANGELINA COUNTY		ELLIS COUNTY		PANOLA COUNTY	
Lufkin PD	3	Ferris PD	1	Panola CO SO	1
ARCHER COUNTY		EL PASO COUNTY		POLK COUNTY	
Archer CO SO	1	El Paso PD	10	Polk CO SO	1
BASTROP COUNTY		FORT BEND COUNTY		POTTER COUNTY	
Smithville PD	1	Fort Bend CO SO	4	Amarillo PD	3
BELL COUNTY		Missouri City PD	2	ROCKWALL COUNTY	
Temple PD	1	Sugar Land PD	1	Rockwall PD	2
BEXAR COUNTY		GALVESTON COUNTY		Royse City PD	1
San Antonio PD	14	Galveston PD	4	SMITH COUNTY	
Bexar CO SO	1	HARRIS COUNTY		Tyler PD	2
Converse PD	1	Houston PD	29	TARRANT COUNTY	
Live Oak PD	1	Harris CO SO	35	Arlington PD	3
Selma PD	1	Bellaire PD	1	Bedford PD	4
St Mary's Univ PD	1	Deer Park PD	1	Fort Worth PD	6
BOWIE COUNTY		La Porte PD	1	Grapevine PD	1
DeKalb PD	1	Webster PD	3	Hurst PD	1
BRAZOS COUNTY		Univ of Houston PD	1	Mansfield PD	1
Bryan PD	2	HAYS COUNTY		North Richland Hills PD	2
College Station PD	1	San Marcos PD	2	Saginaw PD	2
BREWSTER COUNTY		HENDERSON COUNTY		Tarrant CO Hosp Dist PD	1
Alpine PD	1	Seven Points PD	1	TOM GREEN COUNTY	
CASS COUNTY		JEFFERSON COUNTY		San Angelo PD	1
Cass CO SO	1	Jefferson CO SO	1	TRAVIS COUNTY	
CHEROKEE COUNTY		JOHNSON COUNTY		Travis CO SO	1
Cherokee CO SO	1	Johnson CO SO	1	Austin PD	6
COLLIN COUNTY		Burleson PD	3	Austin ISD PD	2
Frisco PD	2	Cleburne PD	2	VAL VERDE COUNTY	
McKinney PD	1	MCLENNAN COUNTY		Del Rio PD	1
Plano PD	7	Bellmead PD	1	VICTORIA COUNTY	
COOKE COUNTY		MARION COUNTY		Victoria PD	3
Gainesville PD	4	Marion CO SO	1	WALKER COUNTY	
DALLAS COUNTY		MASON COUNTY		Huntsville PD	1
Dallas PD	41	Mason CO SO	1	WASHINGTON COUNTY	
Addison PD	1	MIDLAND COUNTY		Washington CO SO	2
Carrollton PD	8	Midland CO SO	1	Brenham PD	1
Coppell PD	3	Midland PD	3	WILLIAMSON COUNTY	
Garland PD	11	MITCHELL COUNTY		Williamson CO SO	2
Irving PD	2	Colorado City PD	1	Leander PD	2
Richardson PD	5	MONTGOMERY COUNTY]	
Rowlett PD	3	Conroe PD	1		
Glenn Heights PD	1	NACOGDOCHES COUNTY		1	
DENTON COUNTY		Stephen F Austin Univ PD	1	Jurisdictions not represente	
Denton PD	2	NUECES COUNTY		zero incidents of Hate Crime	Э.
	_	Corpus Christi PD	6	 	